



## Livestock production in Greece and the impact of the SOLID project

#### **Georgios Arsenos**

Aristotle University of Thessaloniki, Greece








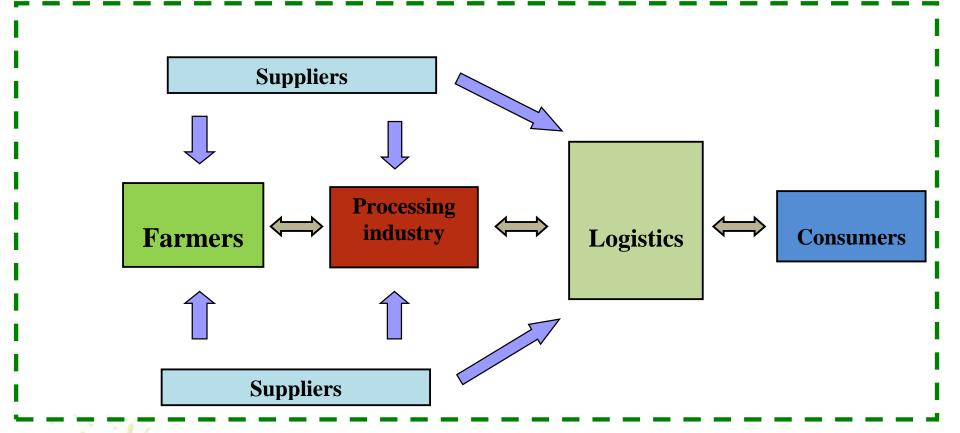
## Presentation overview

- Review of the current situation
- Production systems
- Main production limiting factors
- Scientific evidence as a driver for change
- Concluding remarks and Future trends





### **Livestock Production Framework**







### **Ruminant Livestock in Greece**

Animal species	Population
Dairy cows	117,971
Beef cattle	299,000
Sheep	9,747,325
Goats	4,562,684









## What do we know about milk?







## Milk production in Greece

Animal Species	Milk production (tones)	Coverage of national consumption
Cows	607,130	40%
Ewes	519,910	94%
Goats	123,337	100%

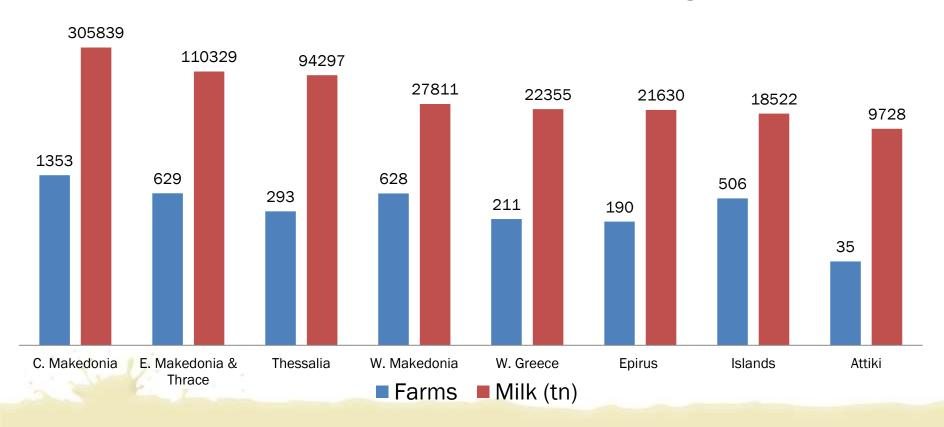




## Dairy cows in Greece

- 117.971 cows
- 2.500 dairy farms

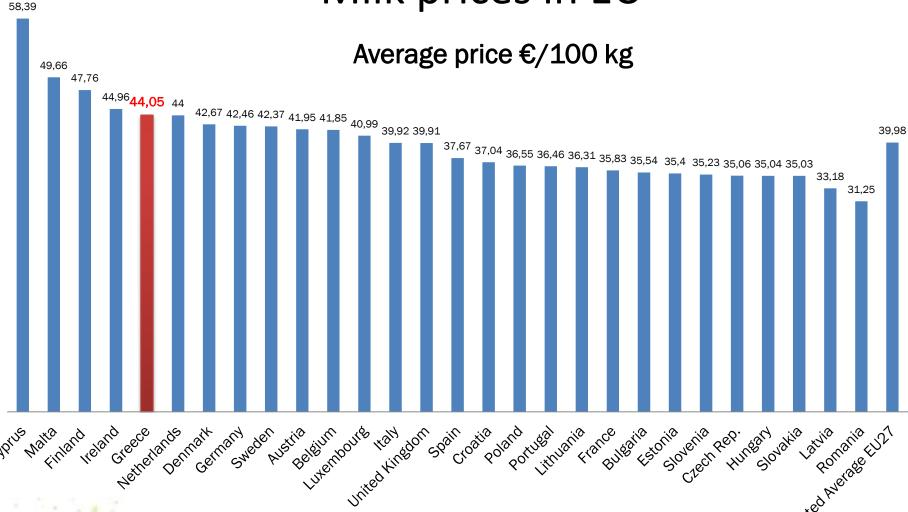
#### Number of farms and milk production/region







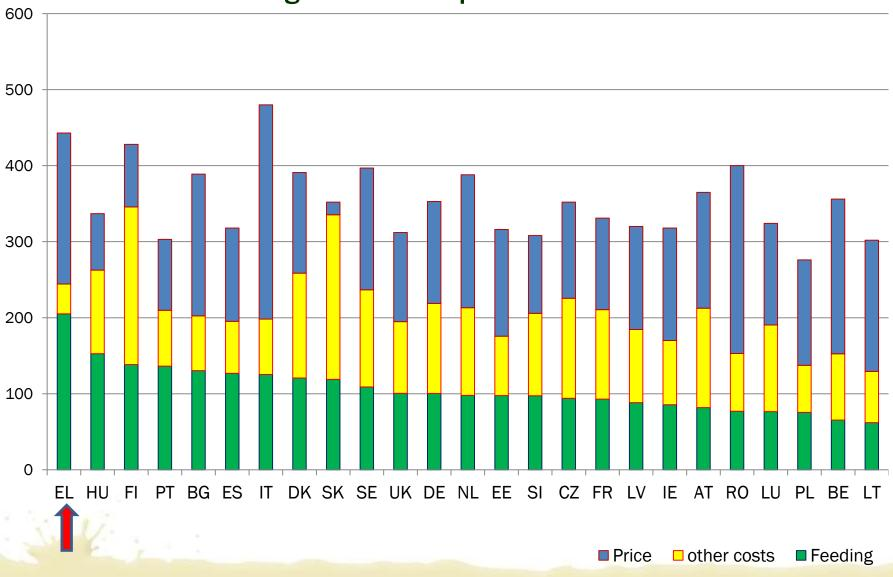








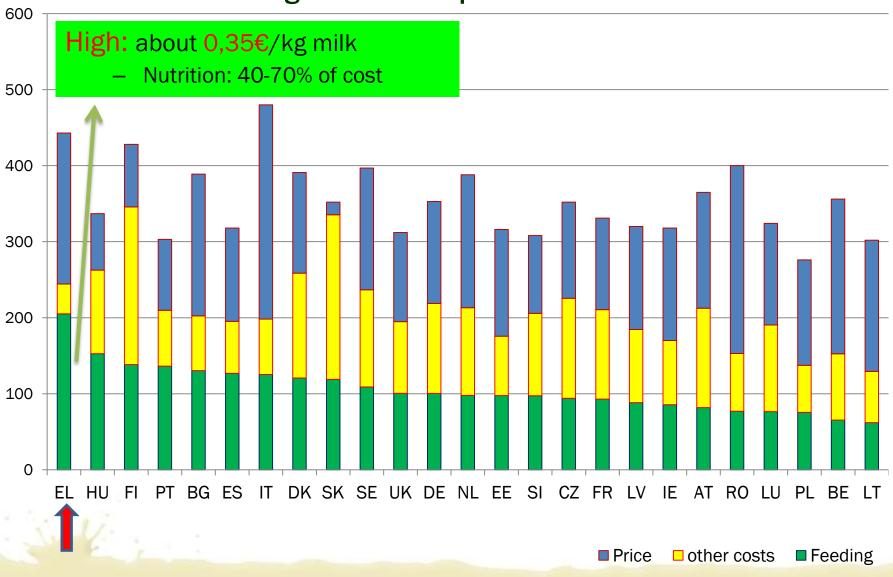
#### Costing of cow milk production in EU








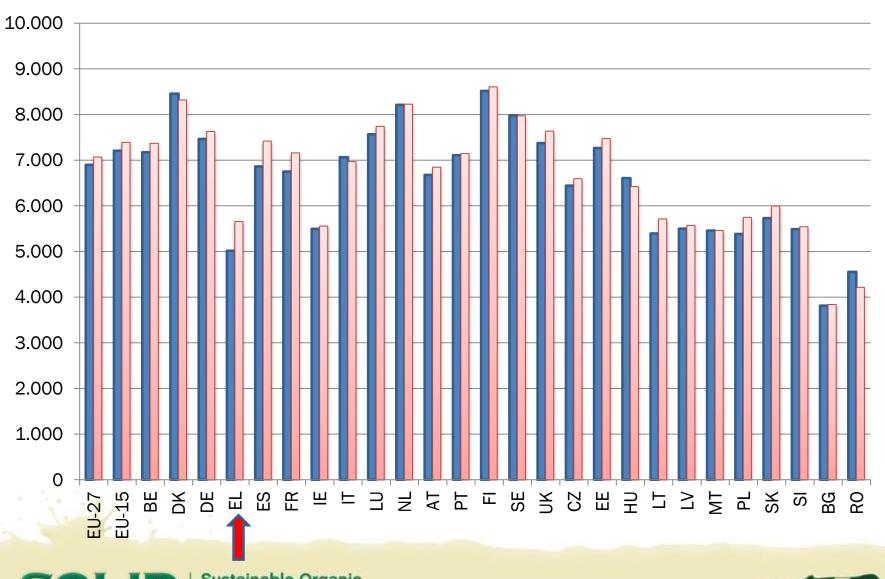
#### Costing of cow milk production in EU

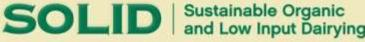






#### Milk production/cow/year









TO 10 10 10 10 10 10 10 10 10 10 10 10 10	STREET, STREET	TOMOTA
MHINA	2013	2014 C
ANDVAPIOL	51.704	53,451
<b>IOPIATOTADO</b>	46,252	49,095
MAPTICE	54,225	55,468
APPUNDT	52,940	55,181
MARCE	53,626	55.803
SOMEON	49,692	53,674
KOYMOE	50,868)	62,014
AVEOVATOR	49,752	49,497
SEMTEMBEROS.	47.300	44.24
OKTOBPICE -	49.136	46.942
NOEMBRIOE	48,744	45,160
AEKEMBPICE	\$1,624	47.794
CACONAT	607,813	619,335

	MEEH TIMH AFEAGSINOY FAAGKTOE ANA MHNA ETOYE 2014 KAI EYTKPIEH TON TIMON ME TON ANTIETOKO REPZINO MHNA	
Ĭ	0,4501	0.4550 0.4500 0.4450
	AND AND ADD AND AND AND ADDRESS OF	0.4400 0.4350 0.4300
	ton con company and the contract on the con-	0.4250 0.4250 0.4250 0.4250

	THEY IE 4			
MHRAZ	2010	1014		
MANOYAPROX	0,4527	0,4600		
<b>ΦΕΘΡΟΥΑΡΙΟΣ</b>	0,4473	0.4503		
MAPTIOE	0,4840	0.6856		
AMPEUDZ	0,4420	0,4231		
MAROT	0,4418	9,4003		
OVNIOE	8,4415	0.4314		
TOWAYOR	5,6644	0,4277		
AYFOYETOE	9,4479	0.4295		
SETTEMBPIOE	0,4553	0.4279		
OKTOSPICE	5,4520	0,4298		
ROEMEPIOE	6,4528	0,4519		
DEKEMBRIOE	8,4530	0.4304		
CAOMA	8,44752	0,4352		

# NOZOTHTA AFEAADINOY FAAAKTOI ANA MHNA ETOYI 2015 KAI IYYKPIEH TON NOZOTHTON ME TON ANTILTOIXO REPINO MHNA SELES ATAB SELES A

	THE OWNER OF THE OWNER OWNER OF THE OWNER OW	The same of the sa
MHHAT	2014	2015
LAMOYAPIOE	53.464	50,115
DEBPOYAPIOS	49.950	47.524
MAPTIOE	56.528	53.143
ARPIANOE	65,398	52.506
BOAKST	56.029	53,563
TOMEYOR	52,204	49,053
TOWNOR	52.545	0
AVPOVITOR	50.175	0
DETITEMBRICE	46.T22	0
DOMEDTWO	47.628	0
NOEMBPIGE	45.724	0
DEKEMBRICE	48,658	0
CAUMAN	615.025	366,326

	TIMET	Eξ
MHHAZ	Georgia (1974)	
ANOYAPICE	0,4513	6,4256
<b><i>ФEBPOYAPIOE</i></b>	0,4514	8,4275
MAPTIOS	0.4467	8,4235
AMPINIOT	0,4560	8,4264
MAIOT	0.4328	8,4179
SOMMOS	0.4512	6,4147
SOWAN	0.4292	
TOTTYOTYA	0.4282	
CENTEMBRICE	0.4290	
OKTOBPICE	0.4014	
NOEMBPIOE	0,4337	
ARKEMBRIOE	0,4318	
CAUCILLE	0.4475	6,4352

0.4500 0.4000 0.3500

0,2000 0,1500 0,1000 0,0500

## Dairy cattle production Over the last two years


-Number of farmers 4,2%

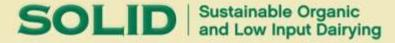
-milk production 1,18%





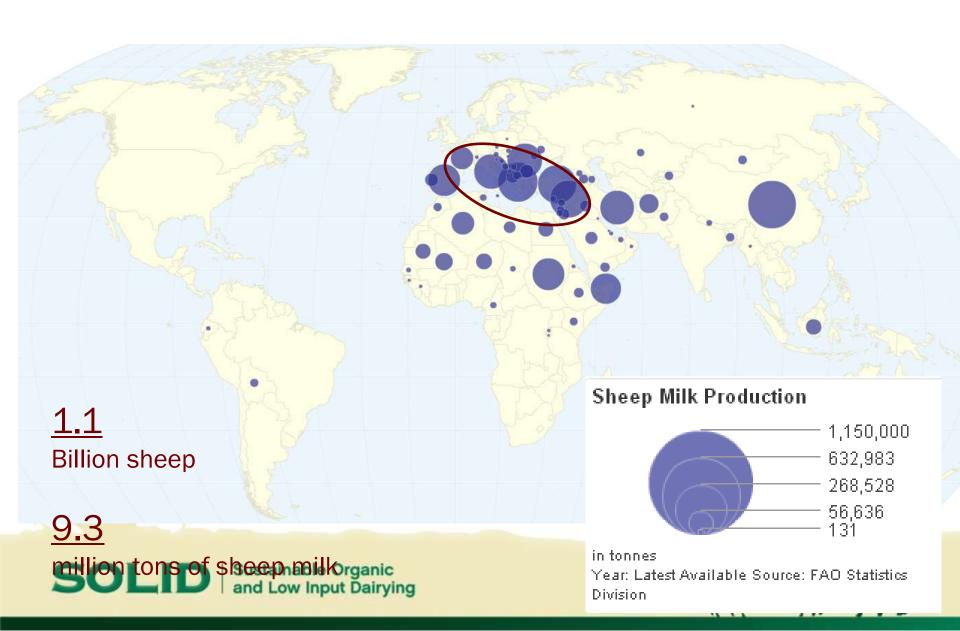
## **Sheep and Goat production in Greece**







## Global view of dairy sheep production



#### **Current situation**

	Dairy Sheep population	Milk production
World	1.2 Billion	9.2 million tons
Europe	13.2 million	3 million tons
Mediterranean region	15.2 million	4 million tons
14 %	WerldAtlas.Com EUROPE	Source: FAOSTAT GraphicMaps.com

14 % of world sheep population

46% of world sheep milk



#### **Current situation in Mediterranean countries**

**GREECE:** 

**ITALY:** 

**SPAIN:** 

**FRANCE:** 

50.5% + TURKEY of total sheep milk production

68 % of total sheep milk production





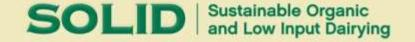
# Dairy sheep and goats are the most important group of ruminants in Mediterranean countries

Economic
Environmental
Sociological

Importance

## Characteristics of Dairy sheep and goats in Mediterranean

- Ability to forage and survive in many areas
- Management is generally linked to systems of natural resources (e.g. forage)
- Large diversity in terms of
  - genetic potential,
  - prolificacy
  - productivity
- EU policy had a major effect the industry (subsidies)





## Production systems

- Traditional pastoral management systems
  - Transhumance
- Semi extensive
- Semi intensive
- Intensive systems (great variation of intensiveness in different regions)

Animals are milked twice daily over an average of 6 months milking period

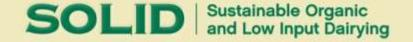
## Production systems

 semi-extensive systems are usually the only option for dairy sheep and goats in less favoured areas of Mediterranean countries



- In Greece and Spain, intensive systems are settling in fertile plain areas.
- In the mountainous Roquefort area (FRANCE), some farms tend to zero grazing systems.







## **Production systems: Diversity...**

#### **GREECE**

From the **transhumance system** dominated by the use of mountainous small breeds to the **intensive systems** with high yielding indigenous breeds as well as foreign breeds.

#### **ITALY**

From **very intensive** irrigated farms in **lowlands** (12 ewes/ha), to **extensive pastoral** farms in **mountains** (2 ewes/ha)

#### **SPAIN**

From the small family cheese makers in **Basque** area (100 ewes) to the large milk producers in **Castilian** plateau (1000 ewes)

#### **FRANCE**

From the small family cheese makers in **Corsica** (100 ewes with 100 litres/ewe) to the intensive milk producers in **Roquefort** (500 ewes with 300 litres/ewe)





## Some important issues

#### **GREECE:**

- Entire national flock of dairy sheep. Importation of <u>Assaf</u> E and <u>Lacaune</u> in large numbers
- Largest herd of dairy goats in Europe

ITALY: Dairy sheep is concentrated in Sardinia,

#### **SPAIN:**

- The sector is developing rapidly especially with the ASAF\_E breed.
- Home to Murciano granadina goat (Imported in Greece in large numbers)

#### FRANCE:

- Localised production
  - Milk sheep raised in 3 regions (Roquefort, Atlantic Pyrenées & Corsica)
- Well organised and technically supported production
  - Milking machines and milk recording
  - Controlled reproduction by AI (500,000 ewes) and genetic selection





## Facts on production

- Globalisation of milk products
- Increased competition
- Low level of specialisation

## Limiting factors

- Production objectives
- Management practices and farmer skills
- Husbandry methods and strategic planning
- Knowledge exchange and implementation of novel technologies









## What do we know about meat?







## Percentage of **produced meat** in relation to total **meat consumption** in Greece

		Year	
Animal Species	2012	2013	2014
Cattle	18,25%	18,12%	17,49%
Sheep& goats	81,85%	79,57%	76,23%
Total	31.67%	26,62%	29,05%

Source: Meat news





## **Beef cattle**

**Greek National herd** 

299.000

### Average carcass weight (kgs)

Greece	E.E25 countries	France
235,7	323,5	372,4
Difference to Greece	+87,8	+136,7



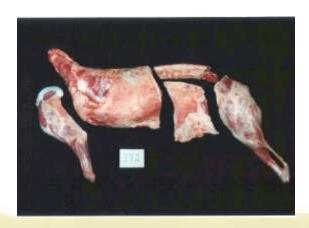



## **Meat from Sheep and Goats in Greece**

- High production costs, limited market opportunities
- Average carcass weights for lambs and kids is 7-9 kg (lights carcasses)
- Seasonality in production
- Absence of packaging and processing methods
- Great potential for exports











## **Meat from Sheep and Goats in Greece**

- High production costs, limited market opportunities
- Average carcass weights for lambs and kids is 7-9 kg (lights carcasses)
- Seasonality in production
- Absence of packaging and processing methods
- Great potential for exports

Οι εξαγωγές αιγοπρόβειου την πενταετία 2010-2014						
	2010	2011	2012	2013	2014	ИЕТАВОЛН 2014/2010 (%)
Αξία (ευρώ)	10.582.128	9.797.682	12.835.221	18.267.607	20.554.789	94,24
Ποσότητα (κιλά)	1.931.821	1.742.527	2.065.937	3.260.049	3.708.850	91,99

Πηγή: ΕΛΣΤΑΤ, Επεξεργασία στοιχείων Meat News

### Exports doubled during the last 5 years





## The impact of the solid project

Genetic and phenotypic characterization of dairy goat breeds perceived to be adapted to Low input conventional production systems







## Research involved:

103 flocks 37,484 goats







## Typology of Production systems of dairy goats in Greece

Extensive pastoral system (8% of goats)

Semi-intensive (82% of goats)

Intensive (10% of goats)
















## First large database of phenotypic and genetic data of Greek goats

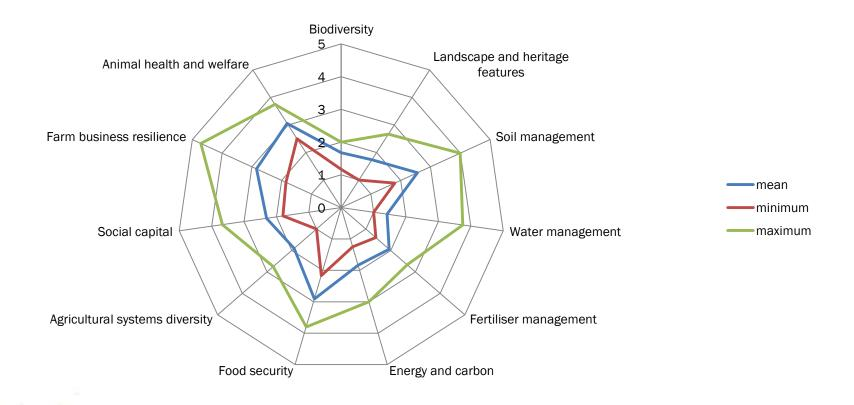
- **8,600** individual milk yield records
- **8,300** records of milk quality (fat, protein, lactose, SNF, cells and TBC).
- **1,350** milk samples from individual goats cultured for pathogens such as CNS, Staphylococcus aureus, Streptococci spp, Listeria, Coliforms.
- **2,000** parasitological examinations (from individual goats) have been performed including coprocultures for the identification of nematode genera.
- Data regarding the fertility status as well as assessments of welfare for individual goats of the participating flocks (900 goats).
- Genotype information about, a<sub>s1</sub> casein, β-lactoglobulin, κ-kasein from 750 goats





Assessed Parameter	Mean	Land use/farm (hectares)	
Animals/flock and management		Cultivated land Cultivated land per livestock unit	28 0.37
Adult goats	364	Irrigated land	2.46
Bucks	26	Non-irrigated land	25
Yearlings	74	Cultivated land for grazing	11.7
Annual replacement rate	0.13	Duration of grazing (hours)	
Prolificacy (kids per goat)	1.50	Spring	2.8
		Summer Autumn	10.7 8.6
Milking goats	317	Winter	4.5
Machine milking installed in farms	0.31	Walking distance for grazing (km)	1.0
Number of milkings per day	2.07	Spring	7.3
Milk yield/goat (tt)	207	Summer	9.3
Age of kids at weaning age (days)	82	Autumn	7.1
Age of yearlings at mating	9.2	Winter	4.0
(months)		Feedstuffs per farm/year (tones) Roughages	37
Goats body weight (kg)	48	Concentrates	78
Bucks body weight (kg)	68	Straw	7
Kids carcass weight (kg)	9.6	Personnel	
2 \ 27		Number of workers	1
Milk price (€/tt)	0.58	Number of family members	1.3
Meat price (kids) (€/kg)	5.40	Total Jabour units	2.9
Meat price (adult animals) (€/kg)	2.50	Livestock units per worker	22
SOLID   Sustainable Organic and Low Input Dairying		TO THE	

## Sustainability assessment of goat farms in Greece









## One Case study:

Amalthia farm

http://www.agroamalthia.gr/



direct implementation of research data















## What's next?







## The Happy goat app



https://youtu.be/uH2JJiVxs7k






### Future trends

- Animal health must be preventative in order to give excellent returns on investment
- Transparency in disease reporting and sharing of accurate information between countries is necessary
- Wide implementation of ground breaking technologies
- DNA markers for economic traits (e.g. OvineSNP50, CaprineSNP50 genotyping beadchip)
  - disease susceptibility
  - Milk production
  - Reproduction
  - Growth







### Future trends in livestock production in Greece

- Policy makers and stakeholders must focus on sheep and goats
- Calves from dairy herds should be used in feedlots
- Demand for Milk production will increase
- Economic pressures will dictate production systems:
  - Semi-Intensive and intensive systems will prevail
  - Number of farm holdings will decrease
  - There will be major changes in housing and nutrition
  - Machine milking will be the norm
  - Smallholder flocks will disappear





## The way forward

We propose the formation of two major clusters

Cluster 1 – MILK Cluster 2 - MEAT

#### Requirements:

- Effective cooperation of academia and industry
- Effective communication between stakeholders
- knowledge exchange and better training of farmers to increase efficiency and effectiveness of their farms





## The way forward

- Understanding the changes in milk and meat production and their implications for health, welfare and product safety
- Ability to address the complexity of production systems
  - socioeconomics
  - Sustainability
  - globalisation
  - Climate change and its impact on the epidemiology of diseases
- Investment in innovation





## Thank you for your attention





